Money & Credit: Global Credit Availability

Yardeni Research, Inc.

December 29, 2023

Dr. Edward Yardeni

516-972-7683 eyardeni@yardeni.com


Debbie Johnson

480-664-1333 djohnson@yardeni.com

Mali Quintana

480-664-1333 aquintana@yardeni.com

Please visit our sites at www.yardeni.com blog.yardeni.com



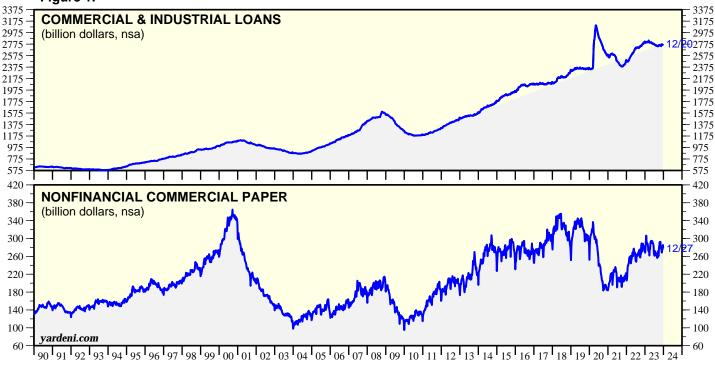
thinking outside the box

Table Of Contents

Business Credit	1
Small Business Survey	2
Loan Officers Survey	3
Global	4
China	5
Miscell	6

Business Credit

Figure 1.



Source: Board of Governors of the Federal Reserve System.

Figure 2. 850 850 **SHORT-TERM BUSINESS CREDIT** 750 (yearly change, billion dollars) 750 650 650 Commercial & Industrial Loans 550 550 Nonfinancial Commercial Paper 450 450 350 350 250 250 150 150 50 50 12/20_50 -50 -150 -150 -250 -250 -350 -350 -450 -450 yardeni.com -550 [90]91]92[93]94[95]96[97]98[99]00[01]02[03]04[05]06[07]08[09]10[11]12[13]14[15]16[17]18[19]20[21]22[23]24[15]16[17]18[19]20[21]22[23]24[15]16[17]18[19]20[21]22[23]24[15]16[17]18[19]20[21]22[23]24[15]16[17]18[19]20[21]22[23]24[15]16[17]18[19]20[21]22[23]24[15]20[21]22[23]24[15]20[21]22[23]24[15]20[21]22[23]24[15]20[21]22[23]24[15]20[21]22[23]24[15]20[21]22[23]24[15]20[21]22[23]24[15]20[21]22[23]24[15]20[21]22[23]24[15]20[21]22[23]24[15]20[21]22[23]24[15]20[21]22[23]24[15]20[21]22[23]24[15]20[21]22[23]24[15]20[21]22[23]24[23]22[23]24[23]22[23]22[23]24[23]22[23]22[23]24[23]22[23[23]22[23]22[23]22[23]22[23[23]22[23]22[23[23]22[23]22[23]22[23]22[23]22[23]22[23[23]22[23]22[

Source: Board of Governors of the Federal Reserve System.

Small Business Survey

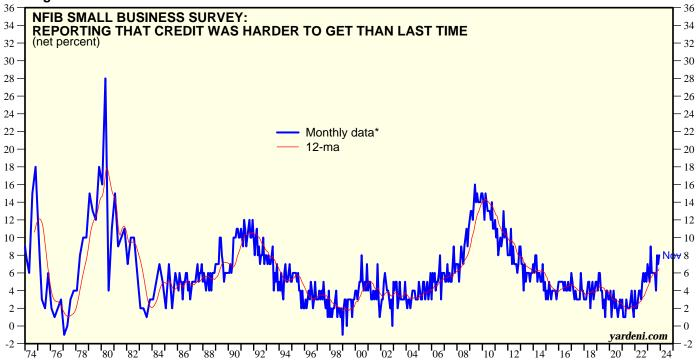


Figure 4.

40

10

vardeni.com



* First month of every quarter from 1974 to 1986, then monthly. Source: National Federation of Small Business.

MOST IMPORTANT PROBLEMS SMALL BUSINESSES FACE (percent, 6-ma)

Poor Sales
Taxes
Government Regulation
Financial & Interest Rates

Note: Shaded areas denote recessions according to the National Bureau of Economic Research. Source: National Federation of Independent Business.

99

01

03

40

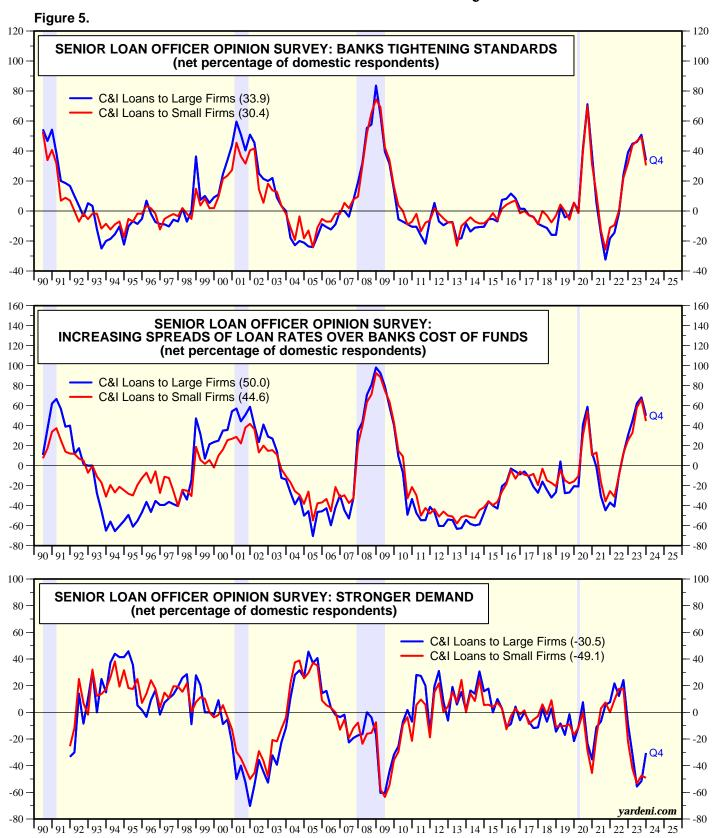
35

- 30

25

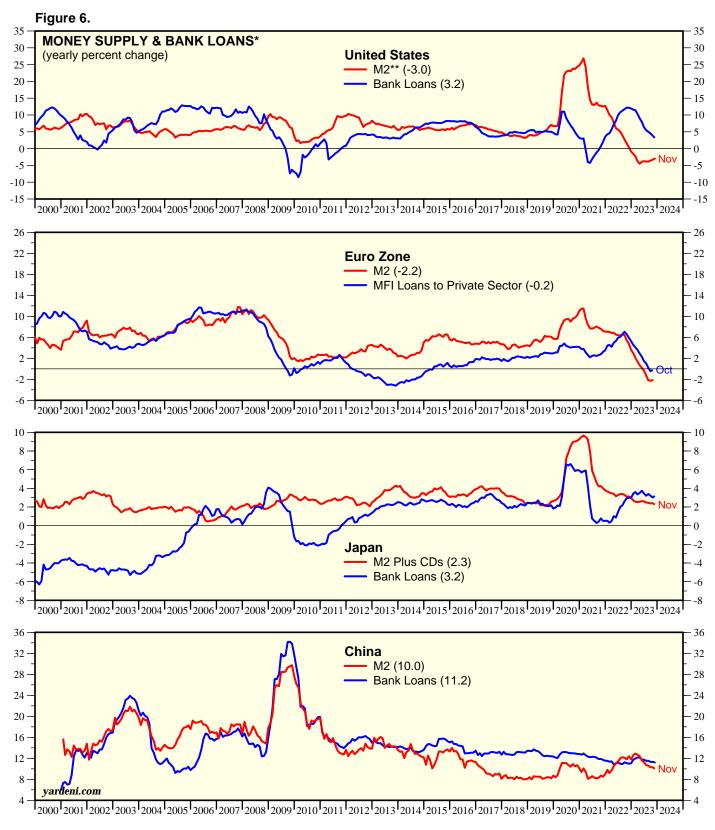
20

Loan Officers Survey



Note: Shaded areas are recessions according to the National Bureau of Economic Research. Source: Federal Reserve Board.

Global

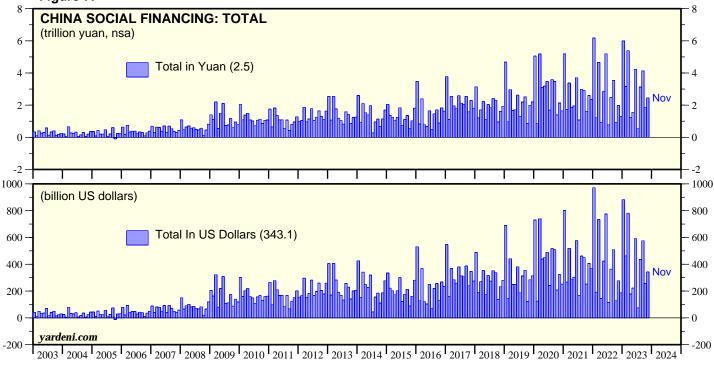


^{*} In local currencies.

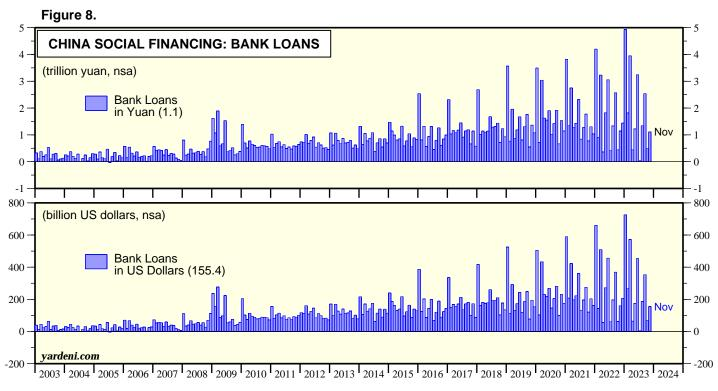
^{**} Includes M1, savings deposits, and all money market mutual funds (individual and institutional). Source: Haver Analytics.

China

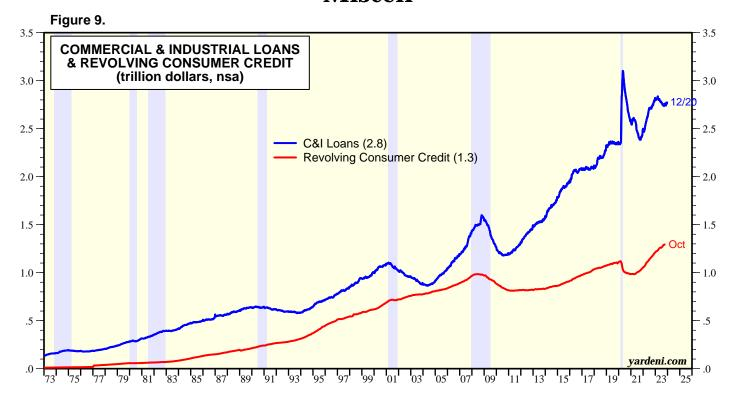




Source: People's Bank of China.



Miscell



Note: Shaded areas are recessions according to the National Bureau of Economic Research. Source: Federal Reserve Board.

Copyright (c) Yardeni Research, Inc. 2023. All rights reserved. The information contained herein has been obtained from sources believed to be reliable, but is not necessarily complete and its accuracy cannot be guaranteed. No representation or warranty, express or implied, is made as to the fairness, accuracy, completeness, or correctness of the information and opinions contained herein. The views and the other information provided are subject to change without notice. All reports and podcasts posted on www.yardeni.com, blog.yardeni.com, and YRI's Apps are issued without regard to the specific investment objectives, financial situation, or particular needs of any specific recipient and are not to be construed as a solicitation or an offer to buy or sell any securities or related financial instruments. Past performance is not necessarily a guide to future results. Company fundamentals and earnings may be mentioned occasionally, but should not be construed as a recommendation to buy, sell, or hold the company's stock. Predictions, forecasts, and estimates for any and all markets should not be construed as recommendations to buy, sell, or hold any security--including mutual funds, futures contracts, and exchange traded funds, or any similar instruments.

The text, images, and other materials contained or displayed on any Yardeni Research, Inc. product, service, report, email or website are proprietary to Yardeni Research, Inc. and constitute valuable intellectual property. No material from any part of www.yardeni.com, blog.yardeni.com, and YRI's Apps may be downloaded, transmitted, broadcast, transferred, assigned, reproduced or in any other way used or otherwise disseminated in any form to any person or entity, without the explicit written consent of Yardeni Research, Inc. All unauthorized reproduction or other use of material from Yardeni Research, Inc. shall be deemed willful infringement(s) of this copyright and other proprietary and intellectual property rights, including but not limited to, rights of privacy. Yardeni Research, Inc. expressly reserves all rights in connection with its intellectual property, including without limitation the right to block the transfer of its products and services and/or to track usage thereof, through electronic tracking technology, and all other lawful means, now known or hereafter devised. Yardeni Research, Inc. reserves the right, without further notice, to pursue to the fullest extent allowed by the law any and all criminal and civil remedies for the violation of its rights.

The recipient should check any email and any attachments for the presence of viruses. Yardeni Research, Inc. accepts no liability for any damage caused by any virus transmitted by this company's emails, website, blog and Apps. Additional information available on request.