Chart Collection for Morning Briefing

Yardeni Research, Inc.

February 22, 2023


Dr. Edward Yardeni

516-972-7683 eyardeni@yardeni.com

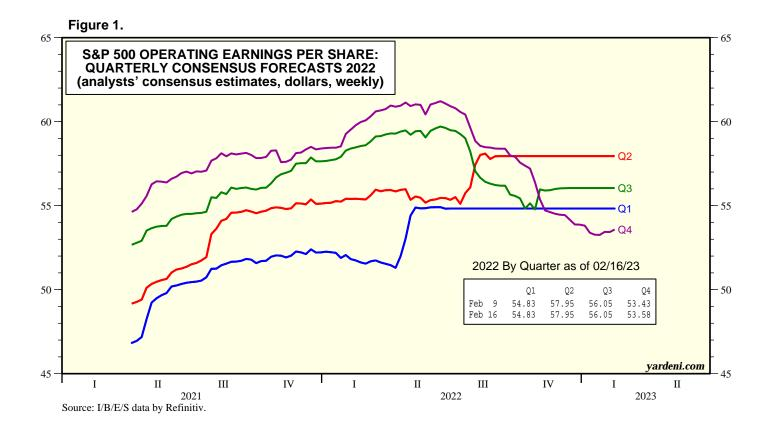
Mali Quintana

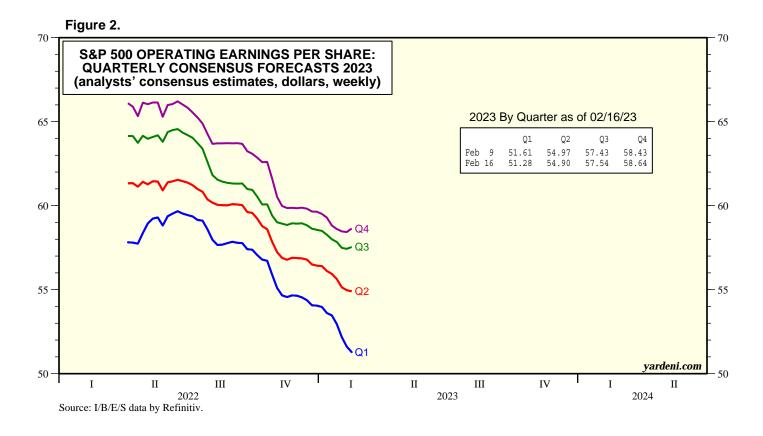
480-664-1333 aquintana@yardeni.com

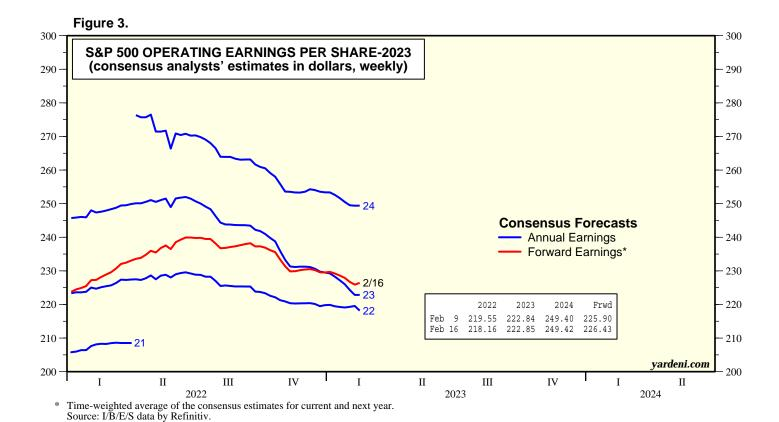
Please visit our sites at www.yardeni.com blog.yardeni.com

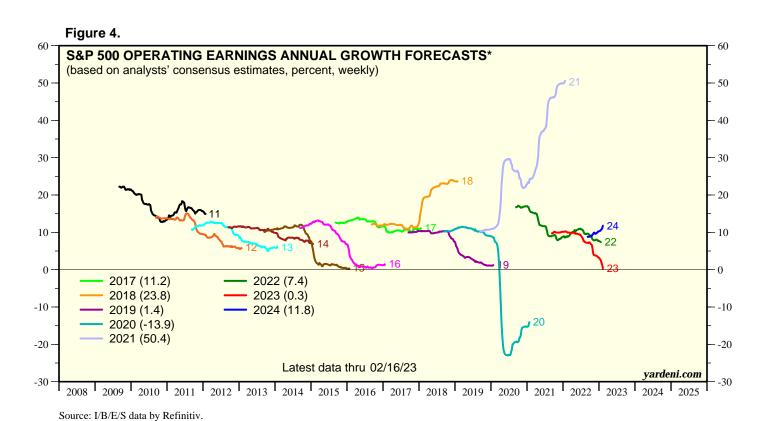


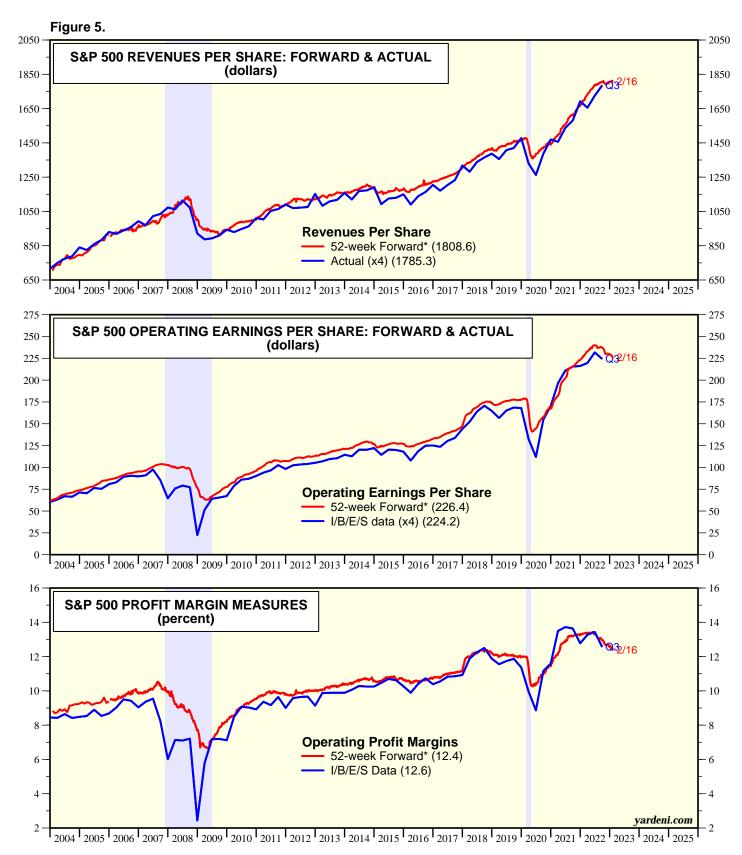
thinking outside the box



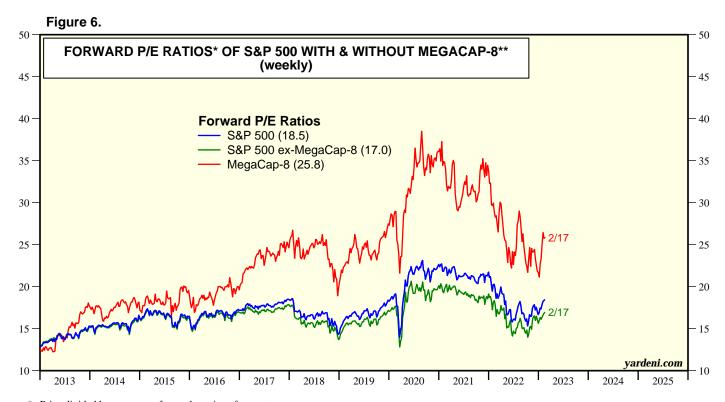




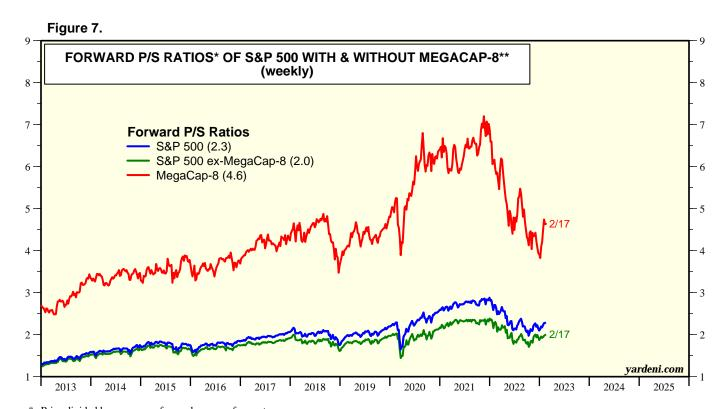




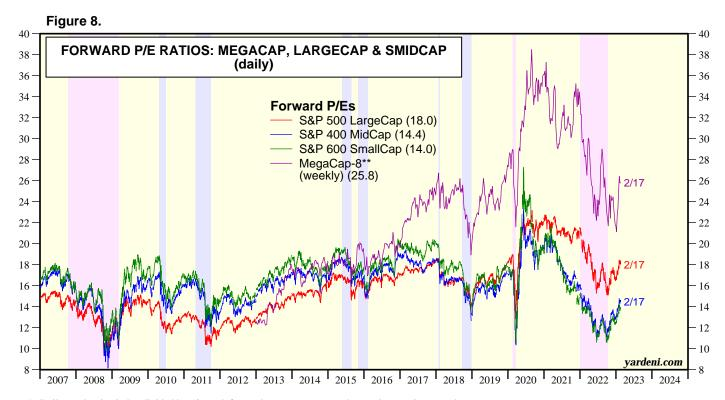
^{*} Time-weighted average of consensus estimates for current and next years. Note: Shaded areas are recessions according to the National Bureau of Economic Research. Source: Standard & Poor's and I/B/E/S data by Refinitiv.



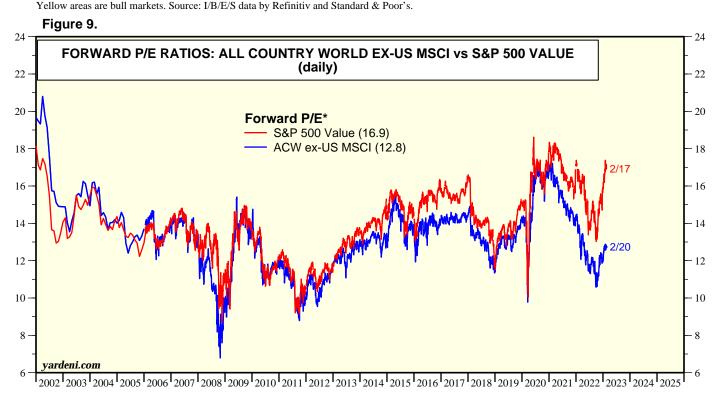
Price divided by consensus forward earnings forecast.
 MegaCap-8 stocks include Alphabet, Amazon, Apple, Meta, Microsoft, Netflix, NVIDIA, and Tesla. Both classes of Alphabet are included. Source: I/B/E/S data by Refinitiv.



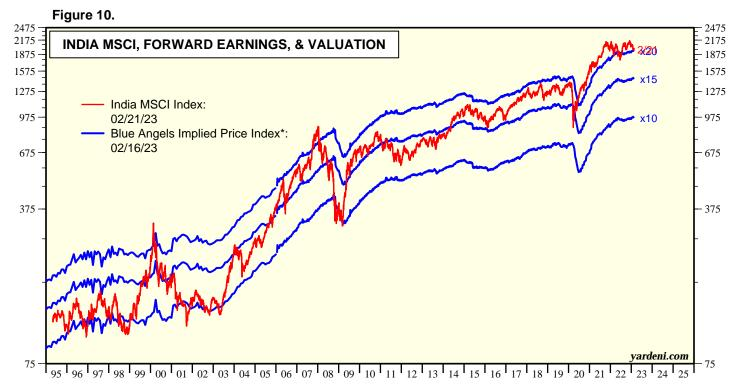
Price divided by consensus forward revenue forecast.
 MegaCap-8 stocks include Alphabet, Amazon, Apple, Meta, Microsoft, Netflix, NVIDIA, and Tesla. Both classes of Alphabet are included. Source: I/B/E/S data by Refinitiv.



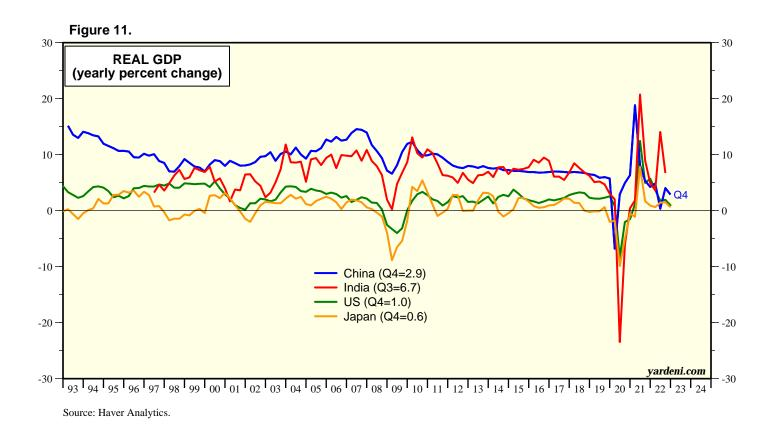
Daily stock price index divided by 52-week forward consensus expected operating earnings per share.
 MegaCap-8 stocks include Alphabet (Google), Amazon, Apple, Meta (Facebook), Microsoft, Netflix, NVIDIA, and Tesla. Both classes of Alphabet are included.
 Note: Shaded red areas are S&P 500 bear market declines of 20% or more. Blue shaded areas are correction declines of 10% to less than 20%.

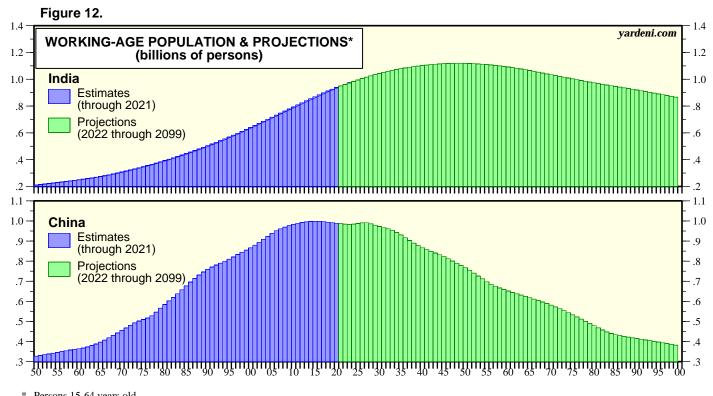


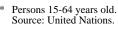
^{*} Price divided by 12-month forward consensus expected operating earnings per share. Monthly through December 2005, daily thereafter. Source: I/B/E/S data by Refinitiv and MSCI.

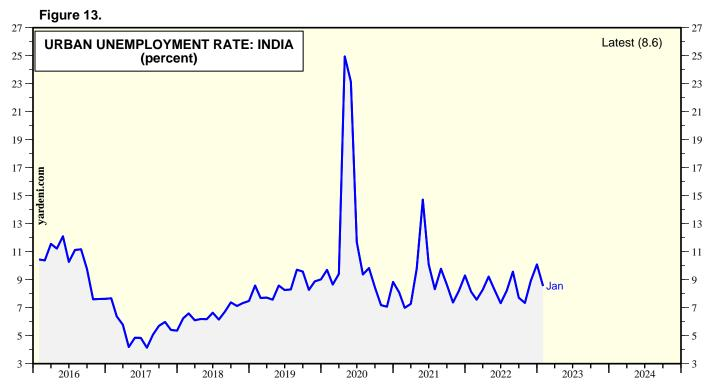


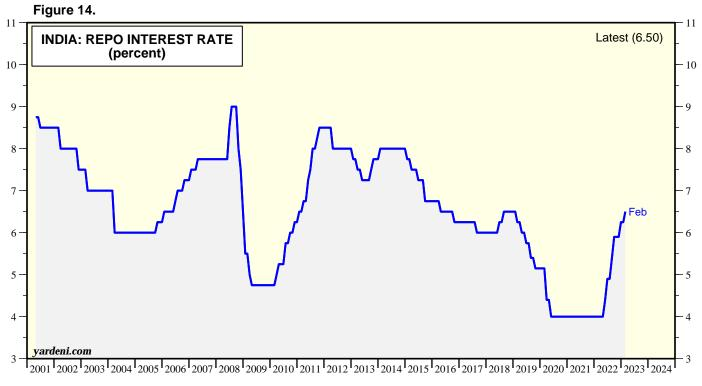
^{*} Implied price index calculated using forward earnings times forward P/Es. Monthly through December 2005, weekly thereafter. Source: Standard & Poor's and I/B/E/S data by Refinitiv.



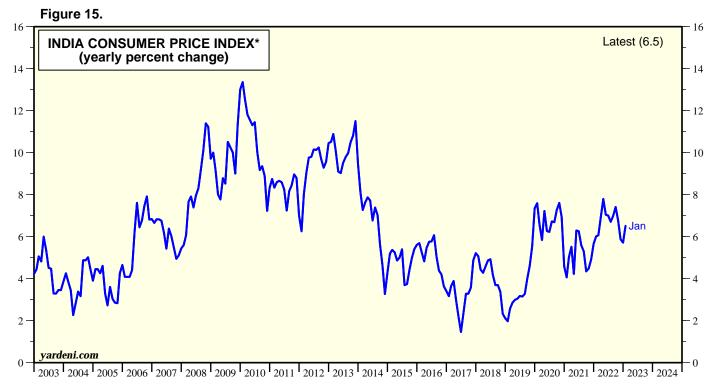




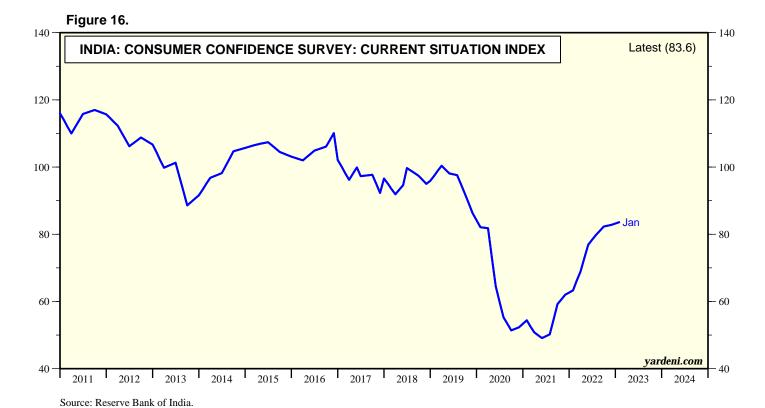




Source: Reserve Bank of India.



Official data start in Q1 2011. For the purpose of empirical analysis, backcasted data prior to 2011 were generated by the RBI but these backcasted data should not be seen as official price indexes.
Source: Ministry of Commerce and Industry.



Copyright (c) Yardeni Research, Inc. 2023. All rights reserved. The information contained herein has been obtained from sources believed to be reliable, but is not necessarily complete and its accuracy cannot be guaranteed. No representation or warranty, express or implied, is made as to the fairness, accuracy, completeness, or correctness of the information and opinions contained herein. The views and the other information provided are subject to change without notice. All reports and podcasts posted on www.yardeni.com, blog.yardeni.com, and YRI's Apps are issued without regard to the specific investment objectives, financial situation, or particular needs of any specific recipient and are not to be construed as a solicitation or an offer to buy or sell any securities or related financial instruments. Past performance is not necessarily a guide to future results. Company fundamentals and earnings may be mentioned occasionally, but should not be construed as a recommendation to buy, sell, or hold the company's stock. Predictions, forecasts, and estimates for any and all markets should not be construed as recommendations to buy, sell, or hold any security--including mutual funds, futures contracts, and exchange traded funds, or any similar instruments.

The text, images, and other materials contained or displayed on any Yardeni Research, Inc. product, service, report, email or website are proprietary to Yardeni Research, Inc. and constitute valuable intellectual property. No material from any part of www.yardeni.com, blog.yardeni.com, and YRI's Apps may be downloaded, transmitted, broadcast, transferred, assigned, reproduced or in any other way used or otherwise disseminated in any form to any person or entity, without the explicit written consent of Yardeni Research, Inc. All unauthorized reproduction or other use of material from Yardeni Research, Inc. shall be deemed willful infringement(s) of this copyright and other proprietary and intellectual property rights, including but not limited to, rights of privacy. Yardeni Research, Inc. expressly reserves all rights in connection with its intellectual property, including without limitation the right to block the transfer of its products and services and/or to track usage thereof, through electronic tracking technology, and all other lawful means, now known or hereafter devised. Yardeni Research, Inc. reserves the right, without further notice, to pursue to the fullest extent allowed by the law any and all criminal and civil remedies for the violation of its rights.

The recipient should check any email and any attachments for the presence of viruses. Yardeni Research, Inc. accepts no liability for any damage caused by any virus transmitted by this company's emails, website, blog and Apps. Additional information available on request.