## **Chart Collection for Morning Briefing**

Yardeni Research, Inc.

March 7, 2017


## Dr. Edward Yardeni

516-972-7683 eyardeni@yardeni.com

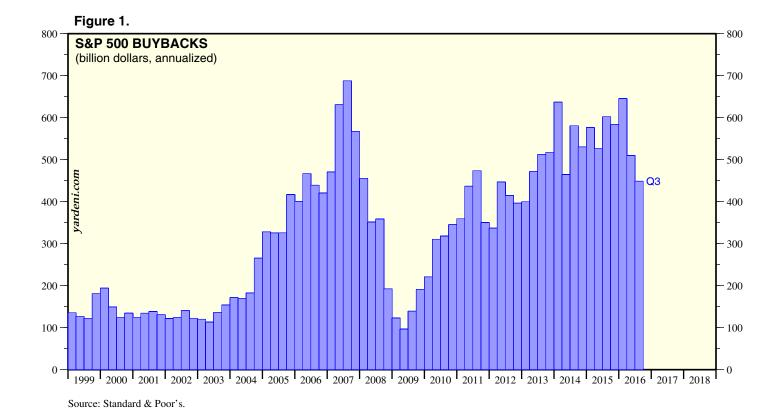
## Mali Quintana

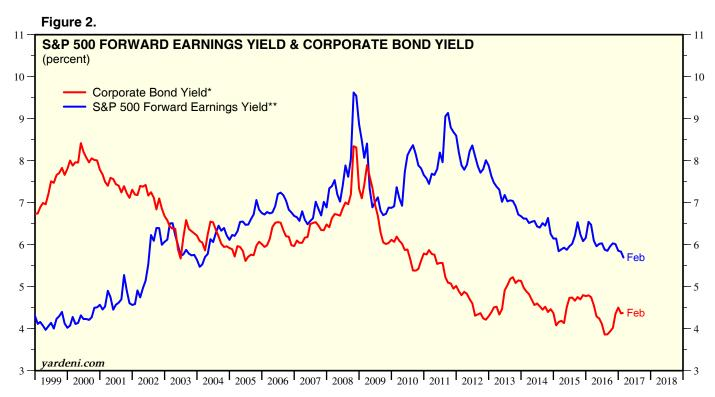
480-664-1333 aquintana@yardeni.com

Please visit our sites at www.yardeni.com blog.yardeni.com

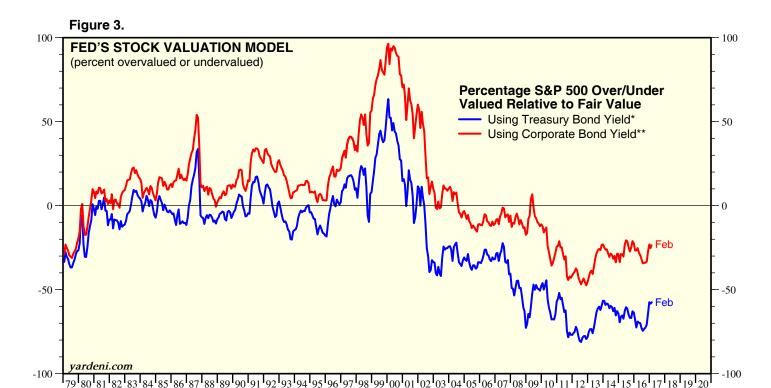


thinking outside the box

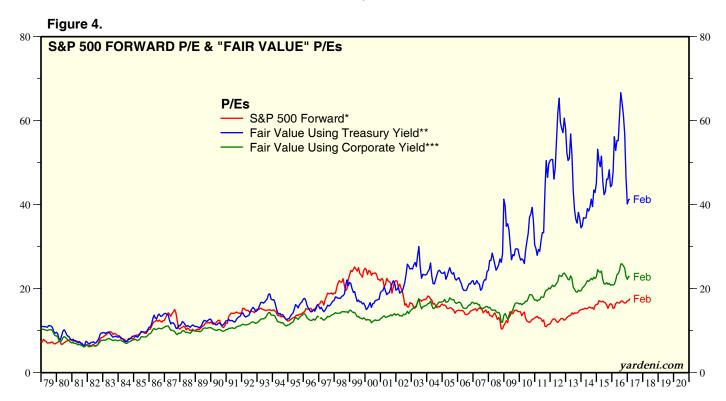




 <sup>\*</sup> Corporate bond yield is average of Moody's Aaa and Baa yields through 1996, then average of BoA Merrill Lynch data for AA-AAA and BBB-A yields.
\*\* S&P 500 12-month forward consensus expected operating earnings divided by S&P 500 stock price index.
Source: Thomson Reuters I/B/E/S, Standard & Poor's, Federal Reserve Board, and Haver Analytics.



S&P 500 12-month forward consensus expected operating earnings divided by 10-year US Treasury bond yield converted to percentage. S&P 500 12-month forward consensus expected operating earnings divided by corporate bond yield (using average of Moody's Aaa and Baa yields through 1996, then average of BoA Merrill Lynch data for AA-AAA and BBB-A yields) converted to percentage.. Source: Thomson Reuters I/B/E/S, Federal Reserve Board, and Haver Analytics.

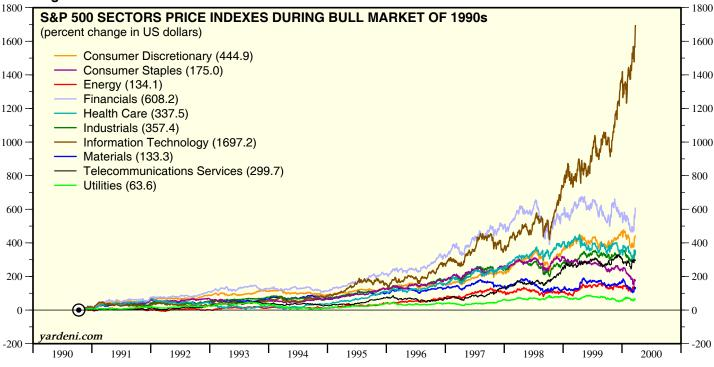


S&P 500 stock price index divided by 12-month forward consensus expected operating earnings. Reciprocal of US Treasury 10-year bond yield.

Source: Standard & Poor's, Thomson Reuters I/B/E/S, Bank of America Merrill Lynch, and Federal Reserve Board and Haver Analytics.

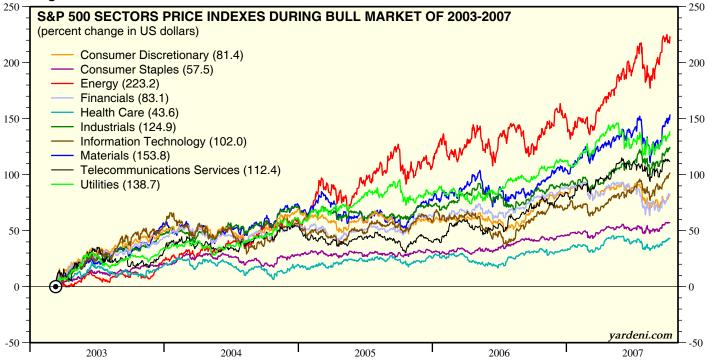
Reciprocal of corporate bond yield (using average of Moody's Aaa and Baa yields through 1996, then average of BoA Merrill Lynch data for AA-AAA and BBB-A yields).





Source: Standard & Poor's.



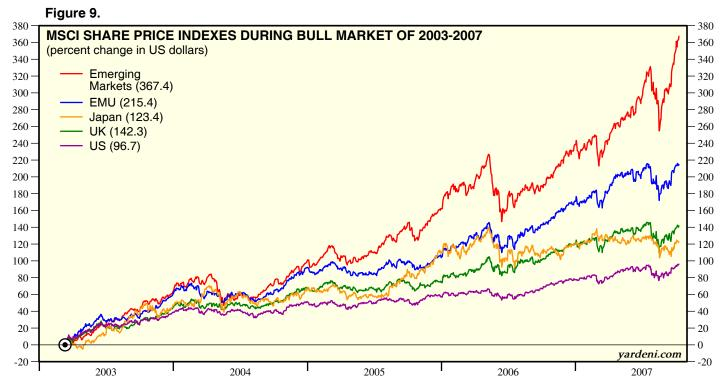


Source: Standard & Poor's.

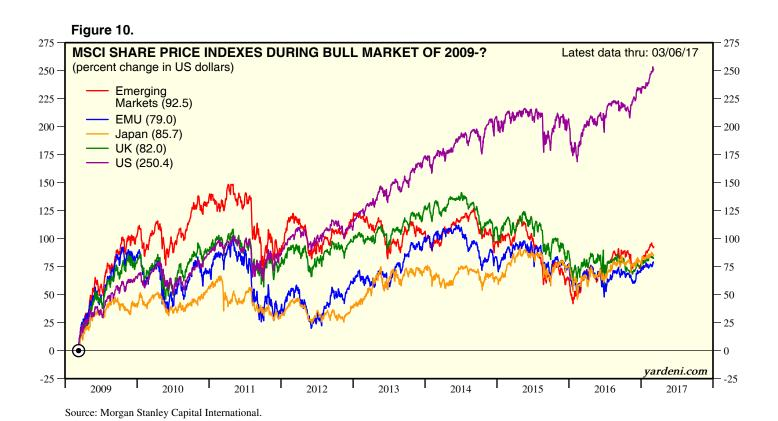


Figure 8. 9.5 9.5 **RELATIVE GLOBAL PERFORMANCE OF US MSCI:** US MSCI (US\$) DIVIDED BY ALL COUNTRY WORLD EX US MSCI 9.0 9.0 (in both US\$ and in local currencies) 8.5 8.5 8.0 8.0 7.5 Ratio w/ - 7.5 ACW ex-US 7.0 7.0 In dollars In local currencies 6.5 6.5 6.0 6.0 5.5 5.5 5.0 - 5.0 4.5 - 4.5 4.0 4.0 - 3.5 3.5 yardeni.com  $^{1}_{1995}^{1}_{1996}^{1}_{1997}^{1}_{1998}^{1}_{1999}^{1}_{2000}^{1}_{2000}^{1}_{2000}^{1}_{2000}^{1}_{2000}^{1}_{2000}^{1}_{2000}^{1}_{2006}^{1}_{2006}^{1}_{2007}^{1}_{2008}^{1}_{2009}^{1}_{2010}^{1}_{2011}^{1}_{2012}^{1}_{2013}^{1}_{2014}^{1}_{2015}^{1}_{2016}^{1}_{2017}^{1}_{2018}^{1}_{2016}^{1}_{2017}^{1}_{2018}^{1}_{2016}^{1}_{2017}^{1}_{2018}^{1}_{2016}^{1}_{2017}^{1}_{2018}^{1}_{2016}^{1}_{2017}^{1}_{2018}^{1}_{2016}^{1}_{2017}^{1}_{2018}^{1}_{2016}^{1}_{2017}^{1}_{2018}^{1}_{2016}^{1}_{2017}^{1}_{2018}^{1}_{2018}^{1}_{2016}^{1}_{2017}^{1}_{2018}^{1}_{201$ 

Source: Morgan Stanley Capital International.

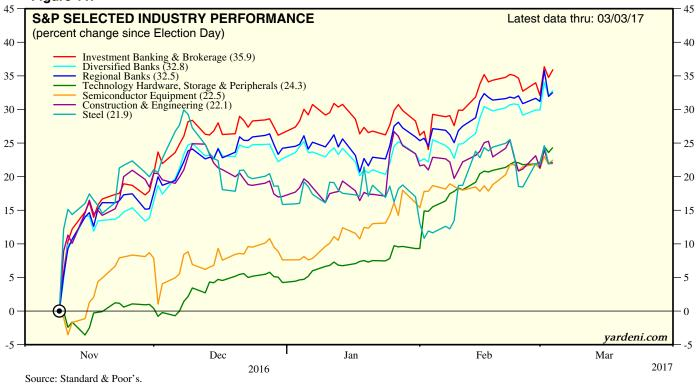


Source: Morgan Stanley Capital International.

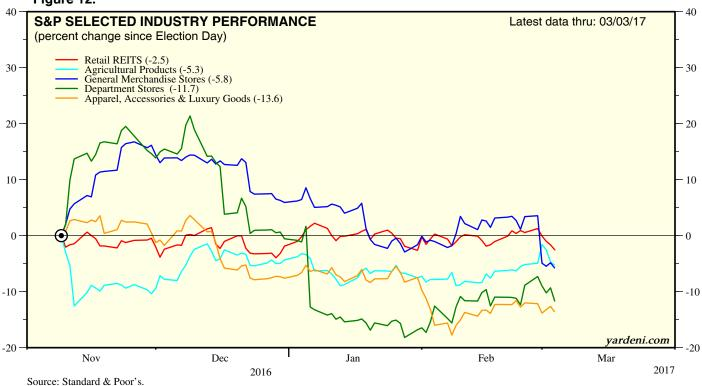


Page 5 / March 7, 2017 / Chart Collection for Morning Briefing









Copyright (c) Yardeni Research, Inc. 2017. All rights reserved. The information contained herein has been obtained from sources believed to be reliable, but is not necessarily complete and its accuracy cannot be guaranteed. No representation or warranty, express or implied, is made as to the fairness, accuracy, completeness, or correctness of the information and opinions contained herein. The views and the other information provided are subject to change without notice. All reports posted on <a href="https://www.yardeni.com">www.yardeni.com</a>, blog.yardeni.com, and YRI's Apps for iPads and iPhones are issued without regard to the specific investment objectives, financial situation, or particular needs of any specific recipient and are not to be construed as a solicitation or an offer to buy or sell any securities or related financial instruments. Past performance is not necessarily a guide to future results. Company fundamentals and earnings may be mentioned occasionally, but should not be construed as a recommendation to buy, sell, or hold the company's stock. Predictions, forecasts, and estimates for any and all markets should not be construed as recommendations to buy, sell, or hold any security--including mutual funds, futures contracts, and exchange traded funds, or any similar instruments.

The text, images, and other materials contained or displayed on any Yardeni Research, Inc. product, service, report, email or website are proprietary to Yardeni Research, Inc. and constitute valuable intellectual property. No material from any part of <a href="www.yardeni.com">www.yardeni.com</a>, blog.yardeni.com, and YRI's Apps for iPads and iPhones may be downloaded, transmitted, broadcast, transferred, assigned, reproduced or in any other way used or otherwise disseminated in any form to any person or entity, without the explicit written consent of Yardeni Research, Inc. All unauthorized reproduction or other use of material from Yardeni Research, Inc. shall be deemed willful infringement(s) of this copyright and other proprietary and intellectual property rights, including but not limited to, rights of privacy. Yardeni Research, Inc. expressly reserves all rights in connection with its intellectual property, including without limitation the right to block the transfer of its products and services and/or to track usage thereof, through electronic tracking technology, and all other lawful means, now known or hereafter devised. Yardeni Research, Inc. reserves the right, without further notice, to pursue to the fullest extent allowed by the law any and all criminal and civil remedies for the violation of its rights.

The recipient should check any email and any attachments for the presence of viruses. Yardeni Research, Inc. accepts no liability for any damage caused by any virus transmitted by this company's emails, website, blog and Apps. Additional information available on request.